ABLOY® DOOR PULLS

Architectural design

IDEAS AND INNOVATIONS - Finnish design

The design consists of the product's look, feel, and comfort of use, and, above all, its functionality. It involves understanding of needs, innovation, and the best of traditions. We want to make everyday life smoother and more secure for you.

The ABLOY PULLS bring all kinds of styles to the living environment: modern, traditional, youthful – whatever you desire. The creative solutions in the small details give the final touch to the well-considered whole.



Contents

3
4
5
6
7
8-9
10
11
12
13
14
15

SURFACE FINISHES



Antimicrobial ABLOY[®] ACTIVE

Now on all painted door pulls!

ABLOY ACTIVE kills 99% of the most common bacteria in 24 hours and is also effective in combating MRSA.

The products in this brochure are available in all RAL colour chart shades to special order.

ABLOY® PRESTO 137

Brass or aluminium pull



ABLOY® PRESTO 138

Brass or aluminium pull





ABLOY® PRESTO and PARLAMENT PULLS

are produced from durable brass rod material. The pulls are intended for applications that require resistance to wear, and they are well suited to public buildings and shopping centres.

The variety of installation methods and placement alternatives help to create a new look in the door environment. The collection includes very subdued models that can be used to create a harmonious feel to the site. PRESTO pulls are available in aluminium versions as well.



ABLOY® PARLAMENT 210

Brass pull

A customized pull – length can be freely specified between 200 and 1,100 mm.

ABLOY[®] PARLAMENT 216 Brass pull

ABLOY® PARLAMENT 220

Brass pull

ABLOY® PARLAMENT customized pulls

The PARLAMENT pulls can be designed for the whole width of the door or with a specific assembly. In planning of the pull, the following things must be considered: - The basic model of the pull (refer to the special order forms for the models)

- The overall dimension of the pull
- Surface finishes for various parts
- The handing of the pull, if a pull with handing has been selected

PLEASE ORDER THE CUSTOMIZED PULLS WITH ORDER FORM: PARLAMENT 210-220

ABLOY® ERGO 326



ABLOY® FORMA 340

Note!

Handing of the pull must be specified when ordered as single pull.



ABLOY® FORMA 343







ABLOY® ERGO and FORMA PULLS

feature a bolder design that can be used to highlight carefully selected entities and to create stylish solutions. These pulls are made of durable brass. Suitable applications for pulls include office buildings and public properties.

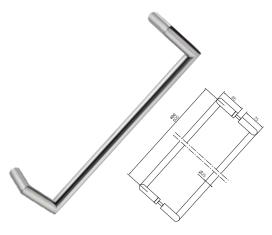




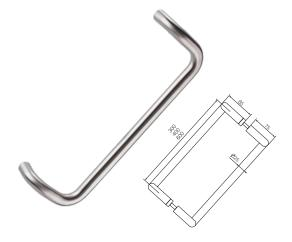


ABLOY® INOXI 137s

ABLOY® INOXI 138s

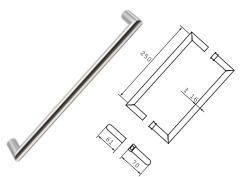


ABLOY® INOXI 138



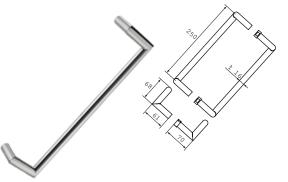
ABLOY® INOXI DP132

Available length: 266 mm Stainless steel



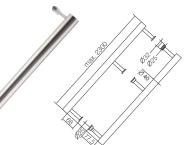
ABLOY® INOXI DP133

Available length: 266 mm Stainless steel



ABLOY® 750 CUSTOMIZED PULL

Can be dimensioned in accordance with the door, with the maximum length being 2,300 mm.



THE ROD PULLS

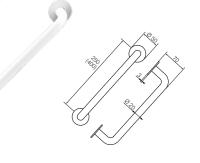
ABLOY® DP136 ELBOW PULL

Aluminium pull The characteristics of the elbow pull are best emphasised when it is used in hospitals.



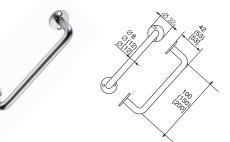
ABLOY® DP139 SUPPORT PULL

Aluminium pull

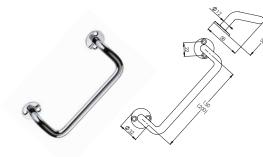


ABLOY® DP130

Brass pull



ABLOY[®] DP131 Brass pull





THE MOST TYPICAL

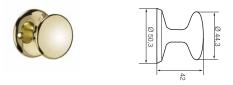
applications for rodpulls are metallic gates and warehouse doors equipped with surface locks.

THE KNOB PULLS

are well suited to use with regular and sliding doors. The most common applications include the staircase doors of blocks of flats and the doors of commercial premises.


ABLOY® DP116R





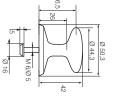
ABLOY[®] DP118LK Brass pull





ABLOY[®] DP117K Brass pull





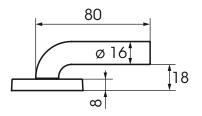


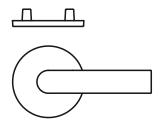
ABLOY® 3-16XS MINI HANDLE

Designed for pull-operated lock cases, this new mini handle stands out from the collection in its size. It offers classic style and provides the designer with freedom of choice for cases in which pulls are used on both sides of the door. The small, subdued handle, adapted from the ABLOY PRESTO collection, is at its best when you want to facilitate the opening of doors. This handle is practical in particular with pulloperated lock cases and access control. The handle material is durable brass, and its design is sufficiently subdued to highlight other elements of architecture.

Also available as a profile door handle.









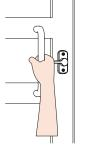


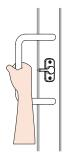
TIPS FOR THE SELECTION AND PLACEMENT OF DOOR PULLS

KEEPING THE HANDS UNHARMED

The pull must be attached far enough from the door frame. This ensures that hands won't get hurt when using the door.

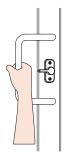






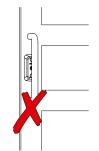
SPECIAL REQUIREMENTS FOR MOTORISED LOCKS

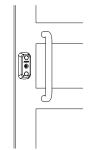
The motorised locks always require a pull height of at least 400 mm. The lock case must be placed between the drillings of the pull without going through the lock. This is to ensure that the lock case does not become damaged during the installation of the pull.



SMOOTH AND EASY KEY USE

The pull must be attached far enough from the cylinder. If sufficient distance cannot be reached with a straight pull, a bent pull should be selected for the site. This enables smooth, hassle-free use of the key cylinder.







STYLISH PULL INSTALLATION

The attachment parts of a one-sided pull can be hidden with cover plates. The cover plate is always the same shade as the pull. Available for all pull thicknesses.



INSTALLATION OPTIONS

Through fixing of a one-sided pull (K) Distance of the cover plate from the door surface: 8 mm

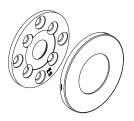
Through fixing of a pull pair (LK)

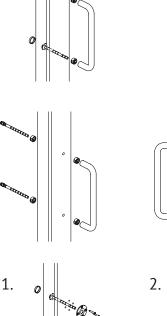
1. Through fixing of one-sided pull with support plate 2. Surface fixing of one-sided pull with support plate

Surface installation of a wire pull with a screw (R)

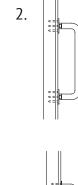
ABLOY® SUPPORT PLATES DP039-041

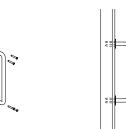
Available with several surface finish options. The surface fitting of the support plate is always the same shade as the pull body when in the same delivery as the pull. An exception to this is the pulls made of stainless steel that have surface fittings with a satin finish. Recommended for use especially with wooden doors. For DP039 20 mm pull body For DP040 25 mm pull body For DP041 30 mm pull body

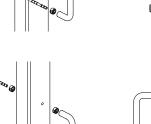




Q







ABLOY[®] DOOR PULLS

ARCHITECTURAL DESIGN

Abloy Oy

Wahlforssinkatu 20 P.O. Box 108

WWW.ABLOY.COM

FI-80101 Joensuu | Finland Tel. +358 20 599 2501



ABLOY secures people, property, and business operations on land, at sea, and in the air – in all circumstances.

ASSA ABLOY is the global leader in door opening solutions, dedicated to satisfying end-user needs for security, safety and convenience.







8803311 03/2018 1000 pcs PunaMusta Oy, Joensuu

Abloy Oy develops continuously the products and solutions offered. Therefore, the information contained in the marketing materials is subject to change without notice.